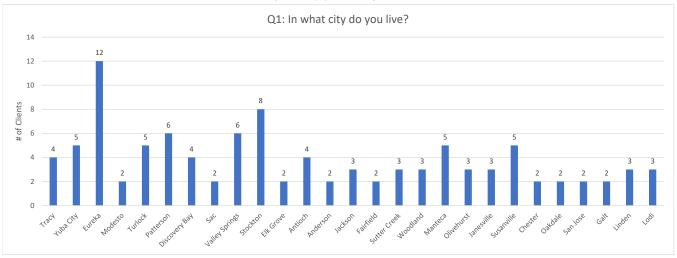
FFA Client Satisfaction Survey 2024

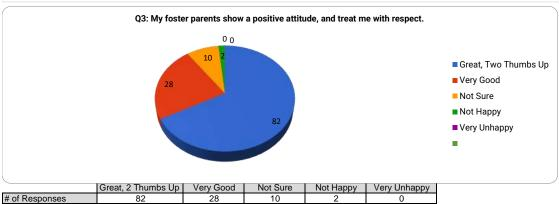


This satisfaction survey consists of fourteen items, twelve of which are based on a 5-point Liekert scale. The survey was administered via a SurveyMonkey link to EA FFA clients. Liekert-scaled responses ranged from "Great, Two thumbs up" to "Very Unhappy!" This survey ended with a sample size (n) of 122, up from 38 in 2023.

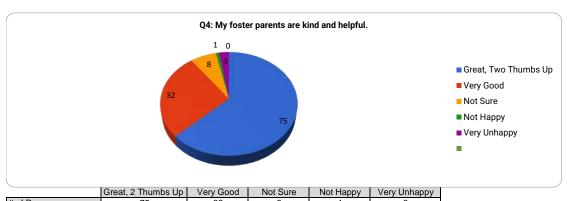


The following cities all had a sample size (n) of 1: Marysville, Rocklin, Pioneer, Pittsburgh, McKinleyville, Carmichael, Rancho Cordova, Lakeport, Escalon, Union City, Quincy, Mountain Ranch,

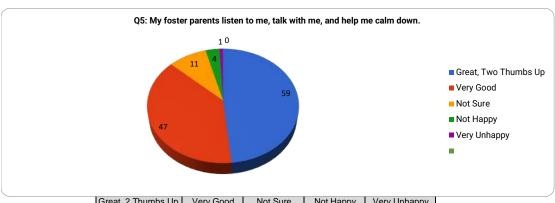




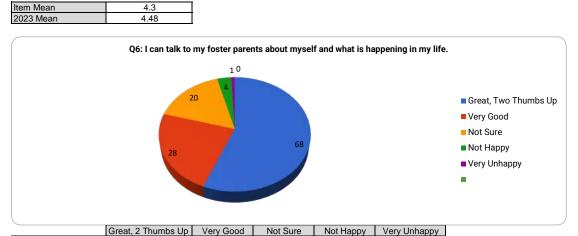
•	-
Item Mean	4.56
2023 Mean	4.65



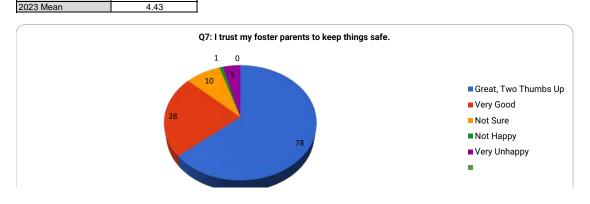
# of Responses	/5	32	8	1
•	•	-		
Item Mean	4.47			
2023 Mean	4.7	Ī		



	Great, 2 Thumbs Up	Very Good	Not Sure	Not Happy	Very Unhappy
# of Responses	59	47	11	4	1
Itama Mana	4.0				

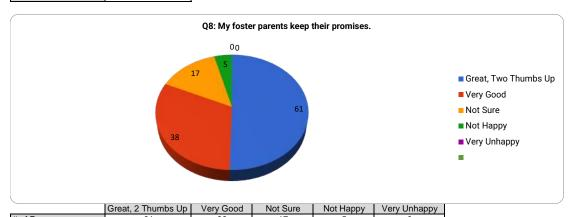


	Olout, E mambe op			1101110ppj	vory ormappy
# of Responses	68	28	20	4	1
Item Mean	4.31				

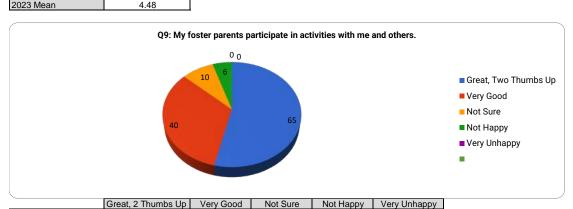


	Great, 2 Thumbs Up	Very Good	Not Sure	Not Happy	Very Unhappy
# of Responses	78	28	10	1	5

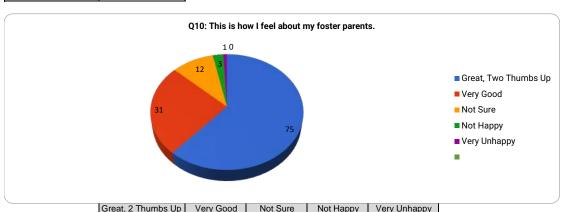
Item Mean	4.42
2023 Mean	4.83



# UI Kespulises	01	36	17
		_	
Item Mean	4.28		
2022 Maan	1 10	Ī	

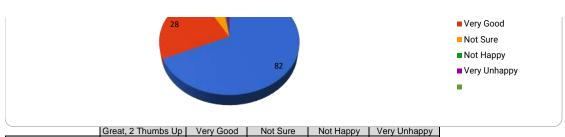


	Croat, 2 mambe op	voly Cood	1401	Hot Happy	vory officiappy
# of Responses	65	40	10	6	0
Item Mean	4.36				
2023 Mean	4.48				

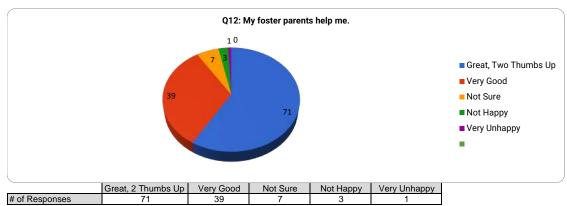


	Gleat, 2 mullips up	very Good	Not Sule	Νοι Παρργ	very Officappy
# of Responses	75	31	12	3	1
Item Mean	4.44				
2023 Mean	4.74				

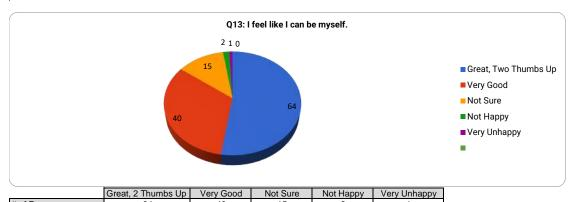




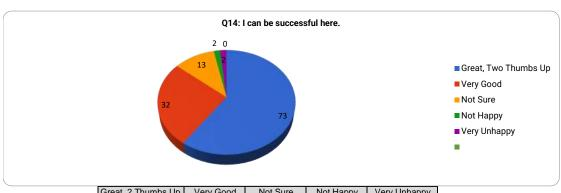
# of Responses	82	28	7	1	2
Item Mean	4.56	Ī			
2023 Mean	4.91	İ			



Item Mean	4.45
2023 Mean	4.87



# of Responses	64	40	15	2	1	
Item Mean	4.34					
2023 Mean	4.52	İ				
		1				



	Great, 2 Thumbs Up	Very Good	Not Sure	Not Happy	Very Unhappy
# of Responses	73	32	13	2	2

Item Mean	4.41
2023 Mean	4.7

